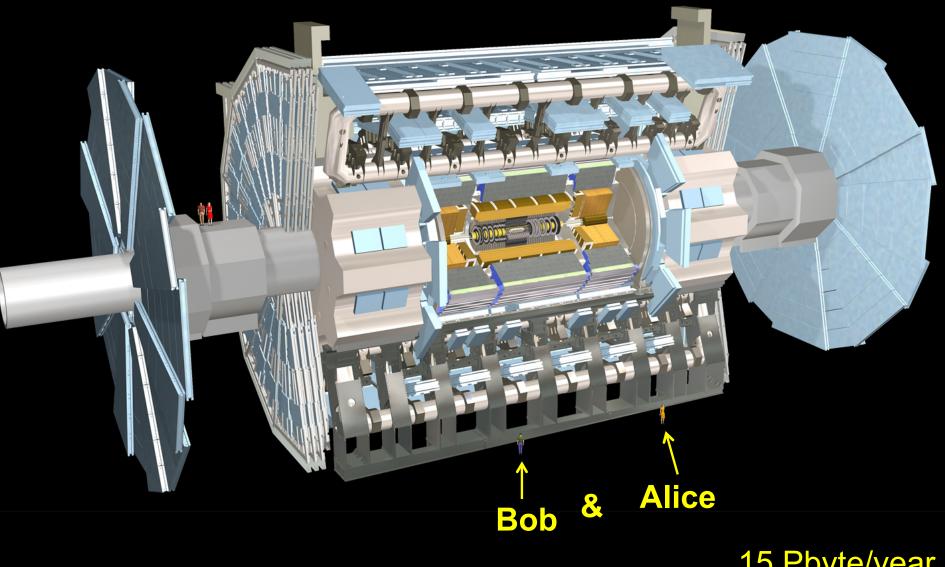
Network Advances on Smart Cyber Infrastructure for Big Data Processing Cees de Laat



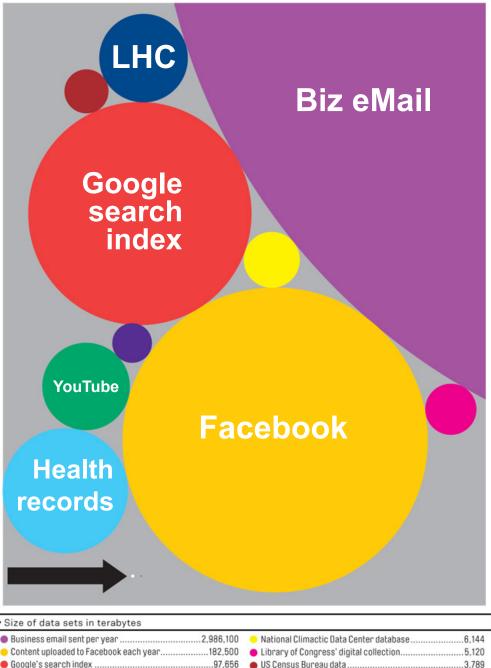
ATLAS detector @ CERN Geneve



15 Pbyte/year

What Happens in an Internet Minute?





There is always a bigger fish

 Business email sent per year 	2,986,100
 Content uploaded to Facebook each year 	
 Google's search index 	
 Kaiser Permanente's digital health records 	30,720
 Large Hadron Collider's annual data output 	15,360
 Videos uploaded to YouTube per year 	15,000

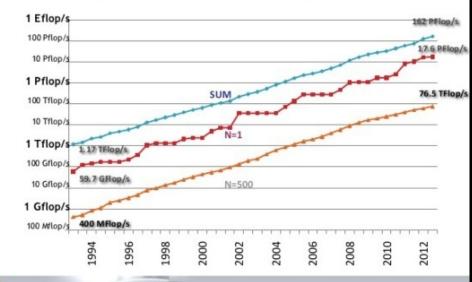
National Climactic Data Center database	6,144
 Library of Congress' digital collection 	5,120
 US Census Bureau data 	3,789
 Nasdaq stock market database 	3,072
O Tweets sent in 2012	19
 Contents of every print issue of WIRED 	1.26

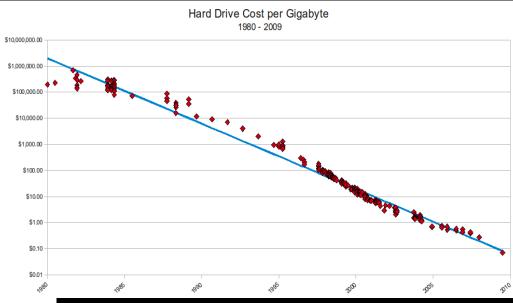
Computing vs Data

Computing per unit cost has doubled roughly every 18 months.

500

Performance Development



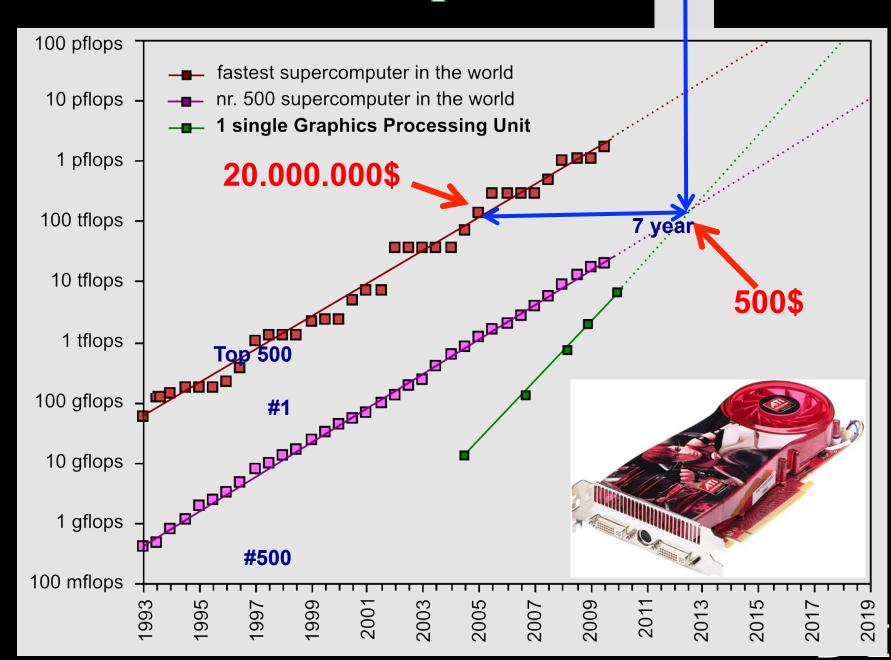


Space per unit cost has doubled roughly every 14 months.

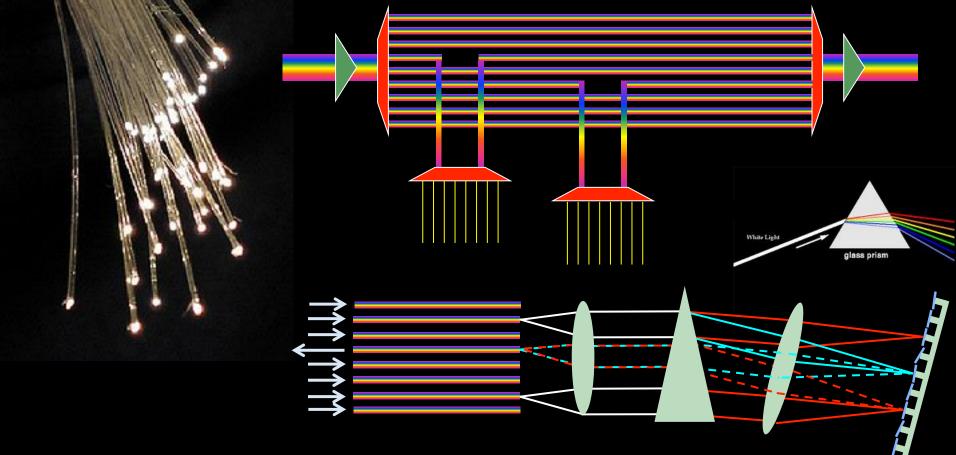
So: data becomes exponentially uncomputable.

http://www.mkomo.com/cost-per-gigabyte

GPU cards are distruptive!



Multiple colors / Fiber



Per fiber: ~ 80-100 colors * 50 GHz Per color: 10 - 40 - 100 Gbit/s About 10 Tbit/s per fiber long dist. BW * Distance ~ 2*10¹⁷ bm/s Wavelength Selective Switch

New: Hollow Fiber! → less RTT!

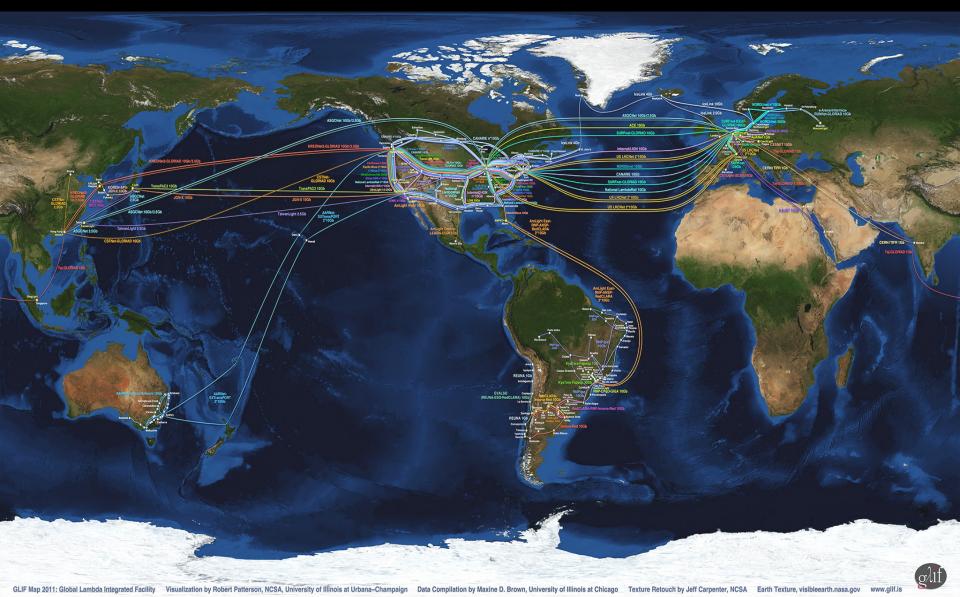
Mission

Can we create smart and safe data processing systems that can be tailored to diverse application needs?

- Capacity
 - Bandwidth on demand, QoS, architectures, photonics, GPU, performance
- Capability
 - Programmability, virtualization, complexity, semantics, workflows
- Security
 - Anonymity, integrity of data in distributed data processing
- Sustainability
 - Greening infrastructure, awareness
- Resilience
 - Systems under attack, failures, disasters

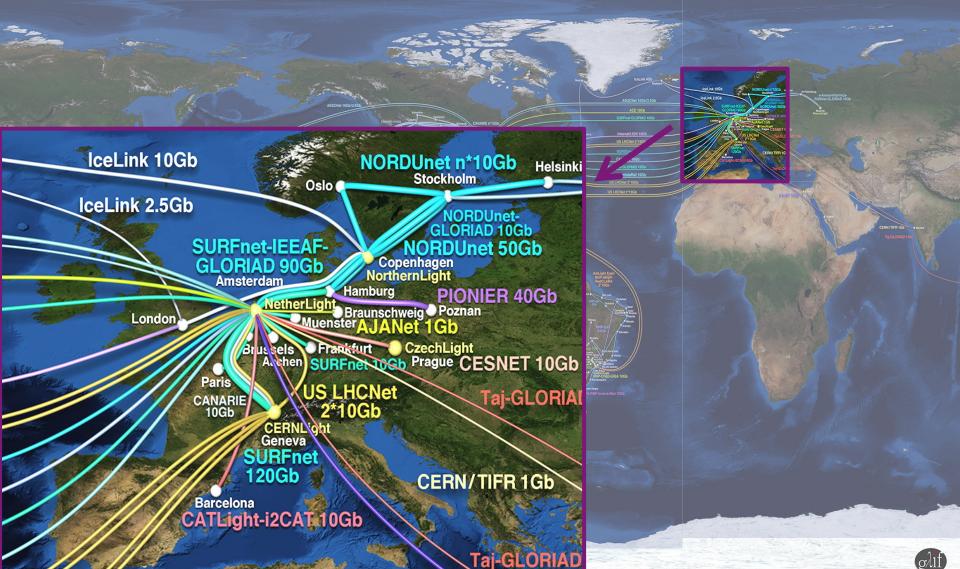
The GLIF – LightPaths around the World

F Dijkstra, J van der Ham, P Grosso, C de Laat, "A path finding implementation for multi-layer networks", Future Generation Computer Systems 25 (2), 142-146.



Amsterdam is a major hub in The GLIF

F Dijkstra, J van der Ham, P Grosso, C de Laat, "A path finding implementation for multi-layer networks", Future Generation Computer Systems 25 (2), 142-146.





ExoGeni @ OpenLab – UvA

http://sne.science.uva.nl/openlab/

TNC2013 DEMOS JUNE, 2013

DEMO	TITLE	OWNER	AFFILIATIO	N E-MAIL	A-SIDE	Z-SIDE	PORTS(S) MAN LAN	PORTS(S) TNC2013	DETAILS
1	Big data transfers with multipathing, OpenFlow and MPTCP	Ronald van der Pol	SURFnet	ronald.vanderpol@surfnet.nl	TNC/MECC, Maastricht NL	Chicago, IL	Existing 100G link between internet2 and ESnet	2x40GE (Juniper)+ 2x10GE (OME6500)	In this demonstration we show how multiparticle, OpenTikes and Matispath TCP (MPTCP) can help in large the bundlers between dial centers (Mastarchi and Chicago). An OpenTike agaitscript providers multiple paths barren har avernar and ChiCago in the servers to immunously send traffic parameters har avernar and CHICP will be used on the means to immunously and traffic parameters and the grant. The genera uses 2x400 cm the meastering TCP data is their provides 2x400 cberesen that UA and 3stacify. Exa of USA100 cm the transations: TOP circle as the provides 2x400 cberesen that UA and 3stacify. Exa of USA100 cm that avera a tomic and an and a star of the provides 2x400 cberesen that UA and 3stacify. Exa of USA100 cm that avera a tomic avera and the provides and the provides that the term of the provides and the provides that the term of the provides and the provides the provides the term of the provides that the term of the provides the provides the term of the provides that the term of the provides the term of the term of the term of the term of term of term of term of term of term of terms of term of term of term of terms of term of term of term of terms of term of terms of term of term of terms of term of term of term of term of terms of term of terms of term of ter
2	Visualize 100G traffic	Inder Monga	ESnet	imonga@es.net					Using an SNMP feed from the Juniper switch at TNC2013,and/or Brocade AL25 node in MANLAN, this demo would visualize the total traffic on the link, of all demos aggregated. The network diagram will show the transatlantic topology and some of the demo topologies.
	How many modern servers can fill a 100Gbps Transatlantic Circuit?	Inder Monga	ESnet	imonga@es.net	Chicago, III	TNC showfloor	1x 100GE	8x 10GE	In this demonstration, we show that with the proper busing and tool, only 2 hosts on each continent can generate almost BOCRps of traffic. Each server has 4 100 NDCS connected to a 400 virtual circuit, and has eperf3 running to generate bathic. Section were "perf3" through measurement too, thill in best, combines the best features from other tools such as joint, writing, and neglest. See: https://my.es.net/demos/thrc2010/
4	First European Exo/GENI at Work	Jeroen van der Ham	UvA	vdham@uva.nl	RENCI, NC	UvA, Amsterdam, NL	1x 10GE	1x 10GE	The ExoGEN racks at RENCI and UvA will be interconnected over a 100 pipe and be on continuously, showing GENI connectivity between Amsterdam and the rest of the GENI nodes in the USA.
5	Up and down North Atlantic @ 100G	Michael Enrico	DANTE	michael.enrico@dante.net	TNC showfloor	TNC showfloor	1x 100GE	1x 100GE	The DANTE 1000E test set will be placed at the TNC2013 showfloor and connected to the Juniper at 1000. When this demo is usuing a loog (i) MAN LAY's blocade switch will ensure that the traffic sent to MAN LAY returns to the showfloor. On display is the throughput and RTT (to show the traffic traveled the Atlantic twice)



Connected via the new 100 Gb/s transatlantic To US-GENI

Alien light From idea to realisation!



40Gb/s alien wavelength transmission via a multi-vendor 10Gb/s DWDM infrastructure



Alien wavelength advantages

- Direct connection of customer equipment^[1]
 → cost savings
- Avoid OEO regeneration → power savings
- Faster time to service^[2] → time savings
- Support of different modulation formats^[3]
 → extend network lifetime

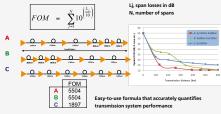
Alien wavelength challenges

- Complex end-to-end optical path engineering in terms of linear (i.e. OSNR, dispersion) and non-linear (FWM, SPM, XPM, Raman) transmission effects for different modulation formats.
- Complex interoperability testing.
- End-to-end monitoring, fault isolation and resolution.
- End-to-end service activation.

In this demonstration we will investigate the performance of a 40Gb/s PM-QPSK alien wavelength installed on a 10Gb/s DWDM infrastructure.

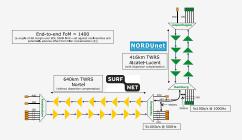
New method to present fiber link quality, FoM (Figure of Merit)

In order to quantify optical link grade, we propose a new method of representing system quality: the FOM (Figure of Merit) for concatenated fiber spans.



Transmission system setup

JOINT SURFnet/NORDUnet 40Gb/s PM-QPSK alien wavelength DEMONSTRATION.



Test results



Error-free transmission for 23 hours, 17 minutes \rightarrow BER < 3.0 $10^{\text{-16}}$

Conclusions

- We have investigated experimentally the all-optical transmission of a 40Gb/s PM-QPSK alien wavelength via a concatenated native and third party DWDM system that both were carrying live 10Gb/s wavelengths.
- The end-to-end transmission system consisted of 1056 km of TWRS (TrueWave Reduced Slope) transmission fiber.
- We demonstrated error-free transmission (i.e. BER below 10-15) during a 23 hour period.
- More detailed system performance analysis will be presented in an upcoming paper.

NØRTEL










REFERENCES [1] "OPERATIONAL SOLUTIONS FOR AN OPEN DWOML LAVER", OL GESTEL ET AL, OPE 2009 [2] "ATAT OPTICAL THANSPORT SERVICES", RABBARA E. SANTH, OPE 200 [3] "OPEK SANNOS FALL-OPTICAL CORE NETWORKS", ANDERVICIO AD NOL ALL HISINERE, RACCORDO [1] (ANTERLISIENTI HITERNAL COMMUNICATION ACKNOWLEDGEMENTS WAR & GATEFUL TO NORDUNET FOR PROVIDING US WITH BANDWOTH ON THER DWOML LINK FOR THE SEPERIMENT AND ALS OF OR THER SUPPORT AND ASSTANCE DIRING THE PROVIDENT FOR PROVIDING US WITH BANDWOTH ON THER DWOML LINK FOR THE SEPERIMENT AND ALS OF OR THER SUPPORT AND ASSTANCE DIRING THE PROVIDENT OF ALL OPTICAL ACCOUNT OF OF THE INDIA LAWN INTER FOR THE REFERENCES AND SUBJECT.

Alien light From idea to realisation!



40Gb/s alien wavelength transmission via a multi-vendor 10Gb/s DWDM infrastructure



Alien wavelength advantages

- Direct connection of customer equipment^[1]
 → cost savings
- Avoid OEO regeneration → power savings
- Faster time to service^[2] → time savings
- Support of different modulation formats^[3]
 → extend network lifetime

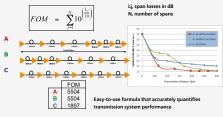
Alien wavelength challenges

- Complex end-to-end optical path engineering in terms of linear (i.e. OSNR, dispersion) and non-linear (FWM, SPM, XPM, Raman) transmission effects for different modulation formats.
- Complex interoperability testing.
- End-to-end monitoring, fault isolation and resolution.
- End-to-end service activation.

In this demonstration we will investigate the performance of a 40Gb/s PM-QPSK alien wavelength installed on a 10Gb/s DWDM infrastructure.

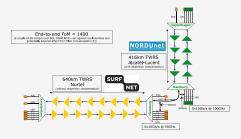
New method to present fiber link quality, FoM (Figure of Merit)

In order to quantify optical link grade, we propose a new method of representing system quality: the FOM (Figure of Merit) for concatenated fiber spans.



Transmission system setup

JOINT SURFnet/NORDUnet 40Gb/s PM-QPSK alien wavelength DEMONSTRATION.



Test results



Error-free transmission for 23 hours, 17 minutes \rightarrow BER < 3.0 $10^{\text{-16}}$

Conclusions

- We have investigated experimentally the all-optical transmission of a 40Gb/s PM-QPSK alien wavelength via a concatenated native and third party DWDM system that both were carrying live 10Gb/s wavelengths.
- The end-to-end transmission system consisted of 1056 km of TWRS (TrueWave Reduced Slope) transmission fiber.
- We demonstrated error-free transmission (i.e. BER below 10-15) during a 23 hour period.
- More detailed system performance analysis will be presented in an upcoming paper.

NØRTEL



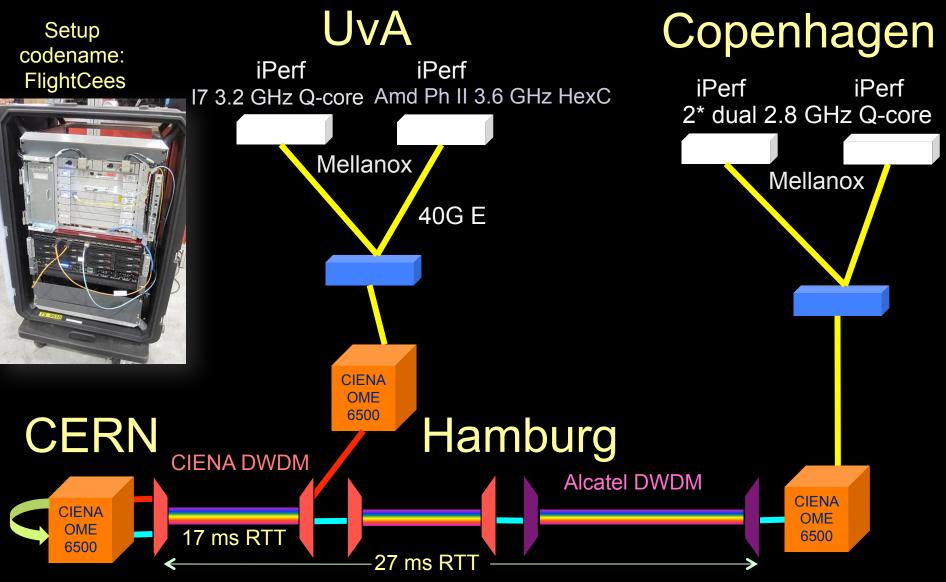




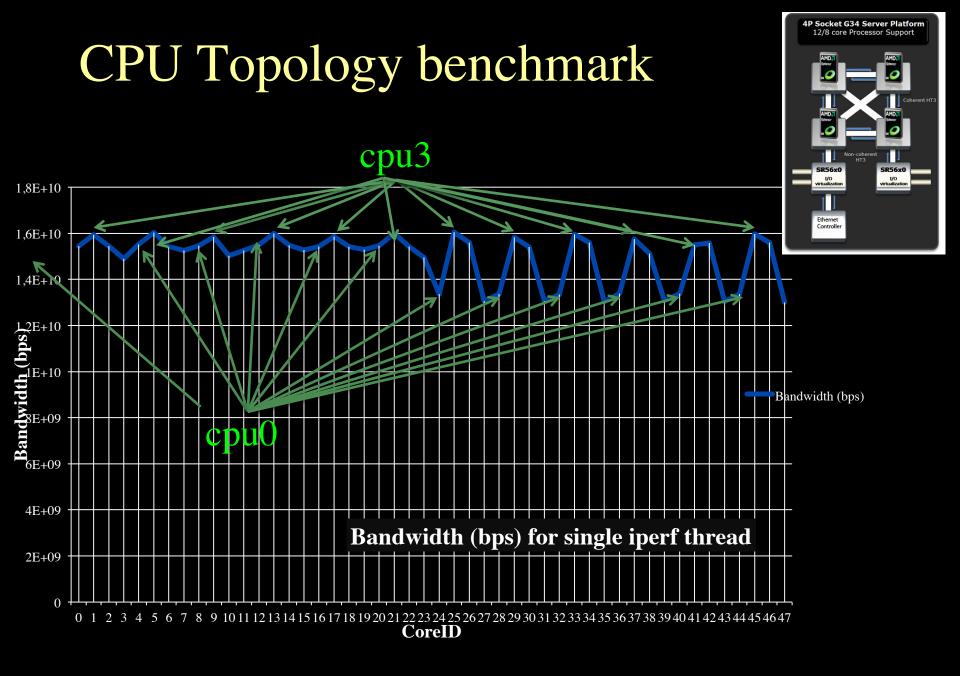


REFERENCES [1] "OPERATIONAL SOLUTIONS FOR AN OREN DWOML LAVER", OL GESTELE T. AL, OFC.2009. [2] "ATAT OPTICAL INSTRUCTS", RABBARA E. SMITH, JOFC.09 [3] "OPEX SANDASO FALL-OPTICAL CORE INTRUMES", AMORFILIO DA DA CALE INSINERE, RACCORDO 1 [4] NOTELUSIENTI INTERNAL COMMUNICATION ACKNOWLEDGEMENTS WE ARE GATEFUL TO NODUNET FOR PROVIDING US WITH BANDWOTH ON THER DWOML UNK FOR THE SEPERATION WORK AND SANDLASO FOR THER SUPPORT AND ASSTANCE DURING THE EXPERIMENTS, WE ALSO ACCIONDUDES OF UTILI BANDWOTH ON THER DWOML UNK FOR THE SEPERATION WORK AND SINULATION SUPPORT DURING THE EXPERIMENTS, WE ALSO ACCONDUCED ET LIDIDUS AND NOTET CON THER DWOML UNK FOR THE SEPERATION WORK AND SUPPORT

ClearStream @ TNC2011



Amsterdam – Geneva (CERN) – Copenhagen – 4400 km (2700 km alien light)



We used numactl to bind iperf to cores

Yesterday's Media Transport Method!

8 TByte



24

Moving Cinegrid Objects Globally

Digital Motion Picture for Audio Post-Production

- 1 TV Episode Dubbing Reference ~ 1 GB
- 1 Theatrical 5.1 Final Mix ~ 8 GB
- 1 Theatrical Feature Dubbing reference ~ 30 GB

Digital Motion Picture Acquisition.

- 4K RGB x 24 FPS x 10bit color: ~ 48MB/Frame uncompressed (ideal)
- 6:1 ~ 20:1 shooting ratios => 48TB ~ 160TB digital camera originals

Digital Dailies

CINEGRID AMSTERDAM

HD compressed MPEG-2 @ 25 ~ 50 Mb/s

Digital Post-production and Visual Effects

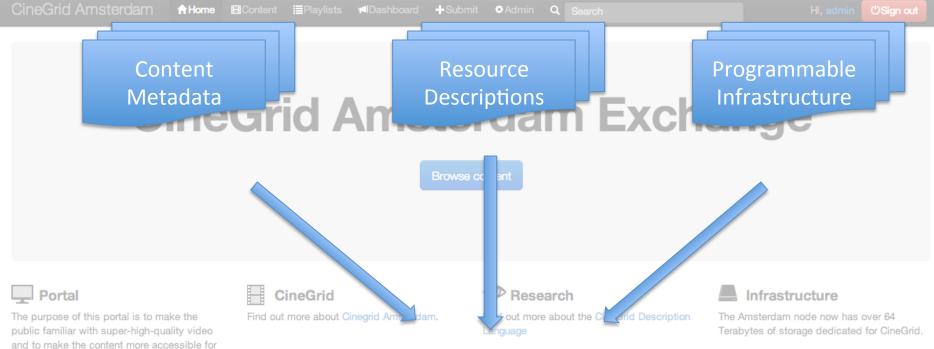
- Gigabytes - Terabytes to Select Sites Depending on Project

Digital Motion Picture Distribution

- Film Printing in Regions
 - Features ~ 8TB
 - Trailers ~ 200GB
- Digital Cinema Package to Theatres
 - Features ~ 100 300GB per DCP
 - Trailers ~ 2 4GB per DCP



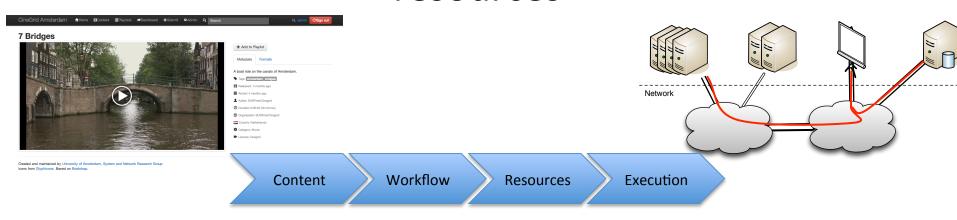




CineGrid Portal

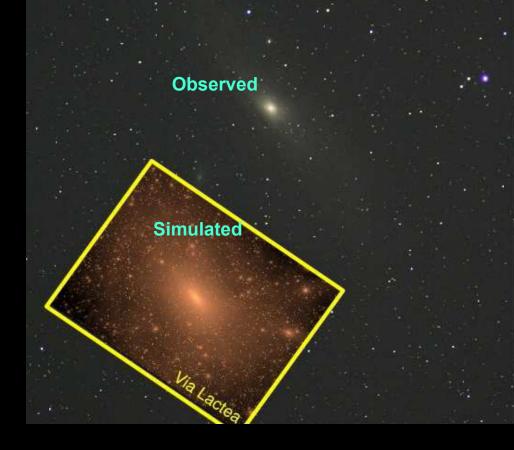
other CineGrid members.

Unified orchestration of distributed CineGrid resources



CosmoGrid Simon Portegies Zwart et al.

- Motivation:
 - previous simulations found >100 times more substructure than is observed!
- Simulate large structure formation in the Universe
- Method: Cosmological *N*-body code
- Computation: Intercontinental SuperComputer Grid
- Current (2013) problem:
 - 2 PByte data in Oak Ridge!







We investigate:

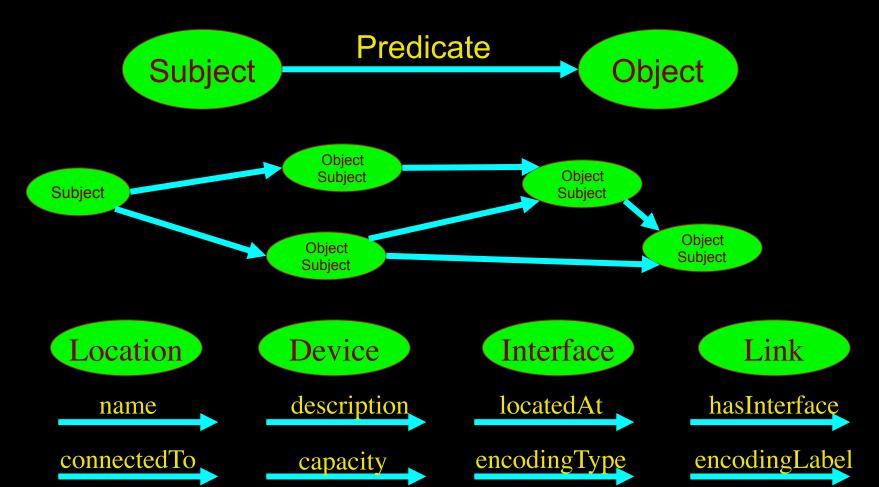




LinkedIN for Infrastructure

 \cdots

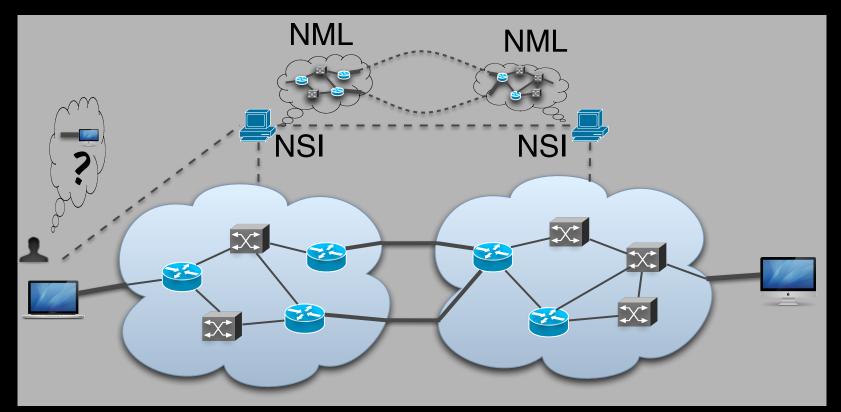
- From semantic Web / Resource Description Framework.
- The RDF uses XML as an interchange syntax.
- Data is described by triplets (Friend of a Friend):



Network Topology Description

Network topology research supporting automatic network provisioning


- Inter-domain networks
- Multiple technologies
- Generalized to ExoGeni & FED4FIRE





http://redmine.ogf.org/projects/nml-wg http://redmine.ogf.org/projects/nsi-wg

http://sne.science.uva.nl/ndl



CdL ©

Applications, Data and Networks become aware of each other!

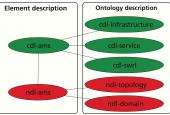


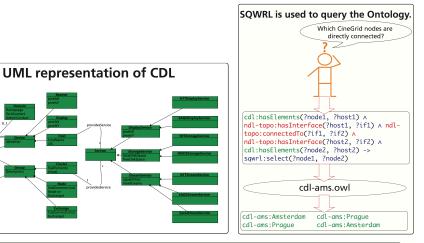
CineGrid Description Language

NCF


CineGrid is an initiative to facilitate the exchange, storage and display of high-quality digital media.

The CineGrid Description Language (CDL) describes CineGrid resources. Streaming, display and storage components are organized in a hierarchical way. CDL has bindings to the NDL ontology that enables descriptions of network components and their interconnections. With CDL we can reason on the CineGrid infrastructure and its services.





CDL links to **NDL** using the **owl:SameAs** property. **CDL** defines the services, **NDL** the network interfaces and links. The combination of the two ontologies identities the host pairs that support matching services via existing network connections.



Bits-Nets-Energy

Bits to Energy or Energy to Bits	0,025	· · · · ·	·
a calculator for a road to cleaner computing	[h/GByte]	3	Data -> Comp
Choose a service scenario	[65,16] ↑ 0.02 f ₁	2	internet
PUE of source and destination data center Src: Dest: Transport network between source and destination data center	0,015		
Energy production X [gr CO2/kWh] source datacenter X: + total X: total + location energy production: + location energy production: +	0.01	1	Light path
transport network X:	0.005	Comp -> Data	
Calculate cost in gr CO2	0.005	0 $0,5$ $g_1 \longrightarrow$	1 1,5 2
		III	+ 1800 1600 1400
Storage to energy: When should you move bot or cold data to a			1200

800

600

400

200

40 ⁶⁰ ⁸⁰ ¹⁰⁰ ¹²⁰ ¹⁴⁰ ¹⁶⁰

Retention time

20

0

100_{200 300}400₅₀₀600 700_{800 900}

0

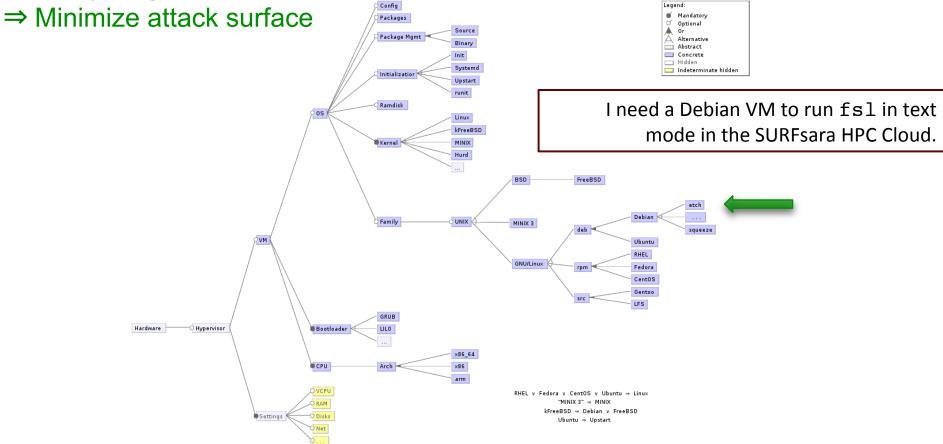
- When should you move hot or cold data to a green remote data centra for storage?
- Given different network paths what are the decision ٠ boundaries as function of the task complexity.



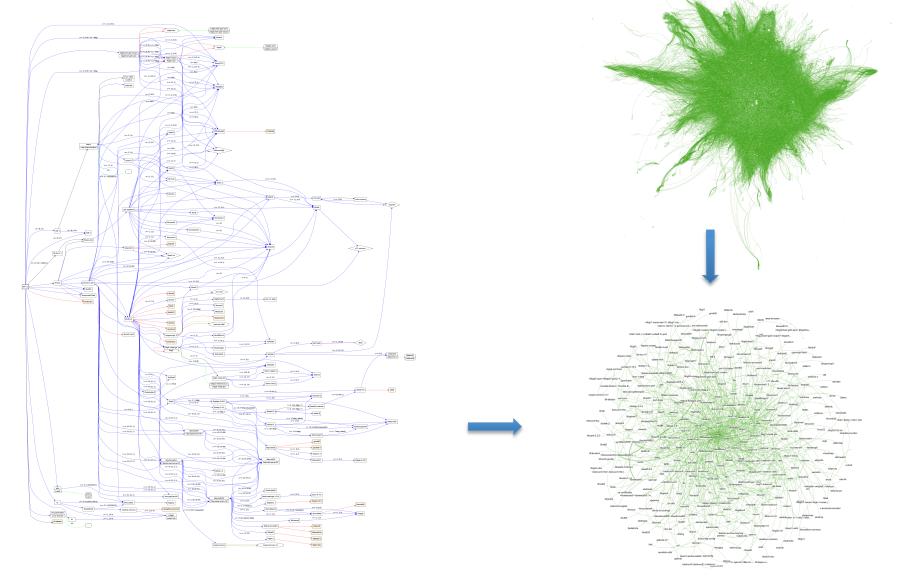
COMMIT/ Project: e-Infrastructure Virtualization for e-Science Applications Work Package: Security of (Virtual) e-Science Infrastructure Naod Duga Jebessa, Guido van 't Noordende, Cees de Laat

Security of Data in **Purpose-Driven Virtual Machines**

- \Rightarrow Cloud VM's contain lots of lib's and features not needed by application
- \Rightarrow Everything is a risk for hacks



Dependencies of an application

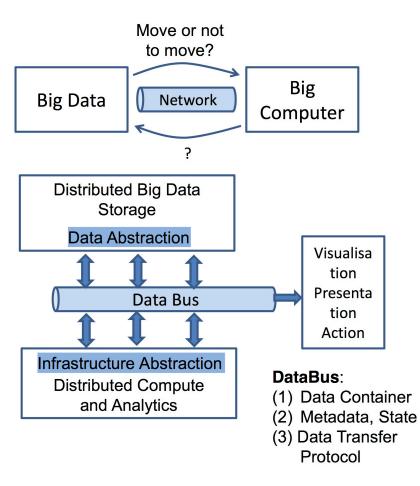


The application is fsl-4.1. LEFT: before dependency resolution, with all dependency constraints shown and RIGHT: resolved dependencies in a particular setup, libc is the center node

Towards Defining Big Data Architecture Framework

Yuri Demchenko, Marcel Worring, Wouter Los, Cees de Laat

Big Data Paradigm Change: Moving to Data-Centric Models



Current IT and communication technologies are host based or host centric (service/message centric)

- Any communication or processing are bound to host/computer that runs software
- For security: all security models are host/client based

Big Data requires new data-centric models

- Data location, replication, search, access
- Data lifecycle, transformation, variability
- Data integrity, identification, ownership
- Data centric security and access control

Paradigm changing factors

- Big Data properties: 5+1 V's
- **Data aggregation:** multi-domain, multi-format, variability, linkage, referral integrity
- **Policy granularity:** variety and complex structure, for their access control processing
- Virtualization: Can improve security of data processing environment but cannot solve data security "in rest"
- Mobility of the different components of the typical data infrastructure: data, sensors or data source, data consumer

Research direction

- Information on Infrastructure
- Control & programmability of Infrastructure
- Virtualization
- Networked data processing
- Sustainability & Complexity

Events on the horizon

– I4DW & DSRC

- Launch Nov 13
- PIRE & OpenScienceDataCloud.org
 - Workshop June 2014 @ UvA
- Research Data Alliance
 - Conference in Amsterdam Sept 2014

Announcement June 2014 **PIRE** Workshop Amsterdam

- OpenScienceDataCloud.org
- PIRE Fellowship Application (+/- 15)
- The OSDC PIRE Program is six to eight week fully funded fellowship for US graduate student researchers with an information technology background.
- Format:
 - 1 week tutorials and hands on training
 - 2 months research at a participating institute
 - Results in science/tools and papers/posters/













PIRE - OpenScienceDataCloud.org

1000 Genomes Project

Human sequence data from populations around the world with the goal of cataloging human genetic variation. Total Size: 383.5TB Categories: <u>genomics, biology</u>

<u>ASTER</u>

ASTER Level-1B Registered Radiance at the Sensor

Total Size: 12.7TB Categories: <u>earth science</u>

Complete Genomics Public Data

Whole human genome sequence data sets provided by Complete Genomics, containing 69 standard, non-

diseased samples as well as two matched tumor and normal sample pairs.

Total Size: 47.1TB Categories: genomics, biology

Earth Observing-1 Mission

Data gathered by the Advanced Land Imager (ALI) Hyperspectral Imager (Hyperion) instruments on NASA's Earth Observing-1 Mission (EO-1) satellite.

Total Size: 45.2TBCategories: earth science, satellite imagery

City of Chicago Public Datasets

Data set from the City of Chicago Data Portal in JSON format for tabular data and the raw files for "blob" data.

Total Size: 9.7GB Categories: social science

EMDataBank

Unified Data Resource for 3-Dimensional Electron Microscopy

Total Size: 91.3GB Categories: biology

Enron Emails

Data sets based on the original Enron emails released to the public by the Federal Energy Regulatory Commission as part of their investigation.

Total Size: 155.9GB Categories: social science

<u>FlyBase</u>

FlyBase is the leading database and web portal for genetic and genomic information on the fruit fly Drosophila melanogaster and related fly species.

Total Size: 614.8GB Categories: biology, genomics







Research Data Alliance

- <u>https://rd-alliance.org</u>
- The Research Data Alliance implements the technology, practice, and connections that make Data Work across barriers.
- The Research Data Alliance aims to accelerate and facilitate research data sharing and exchange.
 - Working groups and interest groups
 - Joining groups and attendance at the twice-yearly plenary meetings is open.
- Plenary Sep 2014 hosted by the Netherlands Amsterdam
 - Conference Management Team (CMT) Chair: Peter Doorn (DANS)
 - Program Committee (PC): chair Cees de Laat (UvA)
 - Satellite Events Committee (SEC): Jeroen Rombouts (TUD)



DS RC

Questions?

http://sne.science.uva.nl

http://www.os3.nl/

http://i4dw.nl/

http://dsrc.nl/

http://sne.science.uva.nl/openlab/

http://pire.opensciencedatacloud.org

http://staff.science.uva.nl/~delaat/pire/

https://rd-alliance.org

Arie Taal Ana Cees de Laat kkesRalph Koning Leon Gommans Fahimeh **Cosmin Dum** Pieter Adriaans Rob MeijerKarel van der emchen Reggie Cushing Jan Sipke van der Veen Miroslav Zivkovic Naod Duga Jebessa Sander Klous Jeroen van der Ham Jaap van Ginke Paul Klint Ngo Tong Canh Souley Madougou Adianto Wibisono anescu Gerben de Vries Hans Dijkman Arno Bakker Marian Bubak Erik-Jan Bos **Peter Bloem**